



Adapting to today's needs. Flexible for tomorrow's demand.

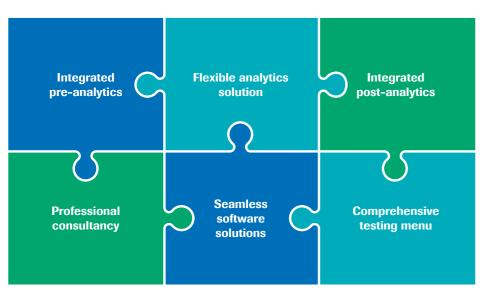


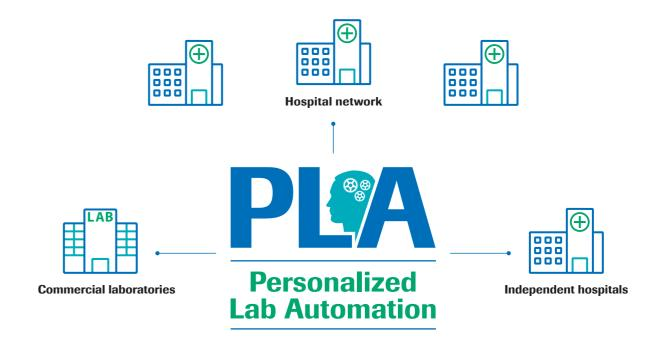
Personalized Lab Automation

Maximizing Testing Efficiency and Medical Value



At Roche, laboratory automated solutions deliver the quality and reliability you expect, with the personalization required by low-, mid- and high-volume laboratories.





1. Virtual Automation

To have the control you need, ensuring quality and efficiency across your lab,

Virtual Automation gives you the capability to track your samples and reduce manual tasks through the cobas software solutions.

2. Standalone Automation

Pre- and post-analytical tasks are automated, offering maximum efficiency through flexible standalone solutions. It significantly reduces manual steps in the lab, enhancing error handling, safety and process quality.

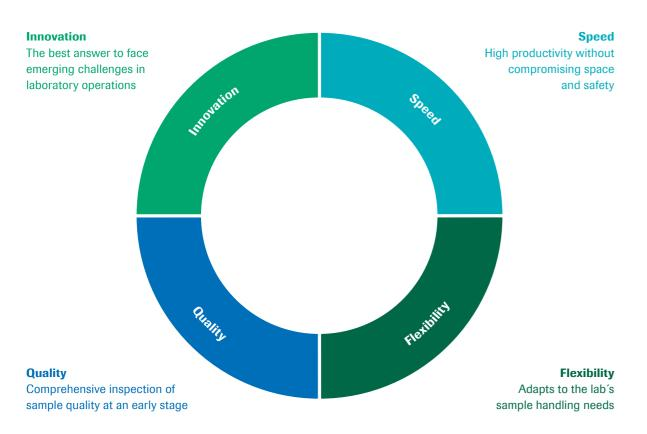
3. Connected Automation

In addition to having all the benefits of Standalone Automation, Connected Automation offers transportation. Physically connecting different instruments allows maximum predictability of time to test results.

 $oldsymbol{2}$

Adapting to today's needs. Flexible for tomorrow's demand.





Innovation

cobas p 512 is the best answer to face emerging challenges in laboratory operations by offering the following innovative functionalities:

Upgradable to connected automation

Validated for Molecular Diagnostics

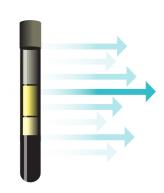
Easy to add functionalities

Comprehensive inspection of samples quality

Designed for today and tomorrow, to keep you competitive in a changing environment

Speed

cobas p 512 is designed for laboratories that require high productivity. It delivers speed without compromising space and safety.



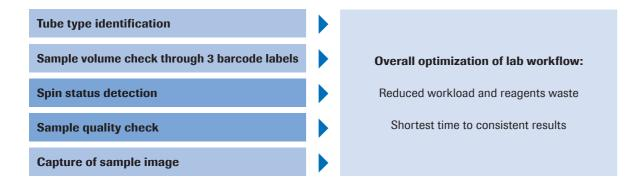
Throughput of up to 1400 samples/hour

4 5

Earlier inspections of samples. Good to go!


Quality checks

cobas p 512 performs comprehensive inspection of samples at an early stage, maximizing workflow efficiency.

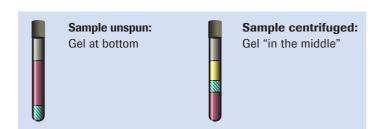


Automated spin status detection

cobas p 512 detects whether blood samples have been centrifuged or not. Spin status enables a greater workflow efficiency, preventing unspun samples from being tested. Measurements are made via laser through 3 barcode



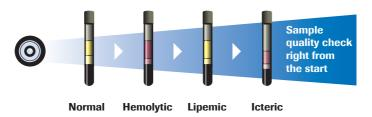
Laser measurement through barcode labels



Automated sample quality check

cobas p 512 checks the sample through a high definition camera, classifying sample quality into 5 different user-defined categories.








Capture of sample image

A valuable support for your medical decisions, enhancing reliable and fast results.



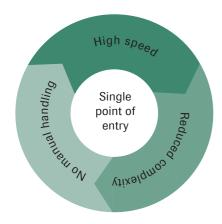
 $\mathbf{6}$

Flexibility to adapt to your needs



Single point of entry for convenient sample loading

Through convenient sample loading, the **cobas p** 512 is the ideal single point of entry for reduced complexity. There is no need to pre-sort sample tubes prior to loading.



Adapt the sorting area to your workflow and stay flexible

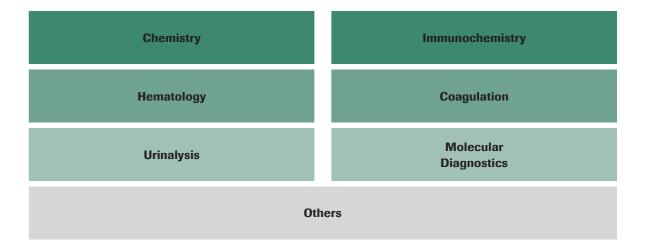
- Sorting areas are freely definable
- Supporting a wide variety of racks from Roche and other vendors



Input area - Bulk loading

Single point of entry to automate all lab disciplines

A solution compatible with all lab disciplines




Centralizes and automates sorting decisions while saving time

- No manual re-racking from beginning to end
- First pass and recursive workflow








8

Evolution of cobas p 512

Validated for Molecular Diagnostics



Safe – Validated for cross-contamination compliance

The **cobas p** 512 is validated for both serology and molecular diagnostics testing.

10



COBAS and COBAS P are trademarks of Roche.
All other trademarks are property of their respective owners.

© 2020 Roche

Published by:

Roche Diagnostics (Schweiz) AG Industriestrasse 7 CH-6343 Rotkreuz

diagnostics.roche.com

